



STEEL

BAKER SCAFFOLD - \$600 SERIES

1,000 lbs.

FEATURES

- Pinned dual-lock 5" casters
- Fits through 30" doorways and wider
- End frames offset for secure use on stairways
- 3 unit maximum height 18.5' with outriggers



DANGER!,

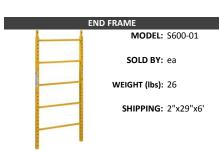
Steel Conducts Electricity

MODEL	WIDTH	SPREAD	WEIGHT (lbs)	SHIPPING DIMENSIONS (H x W x L)
S600-00	29"	72"	153	8"x29"x6'

- * S600 scaffold kit includes: 1 pc of plywood deck
 - 2 pcs of end frames
 - 2 pcs of trusses
 - 4 pcs of 5" casters
 - 4 pcs of U-shape pins



ACCESSORIES & REPLACEMENT PARTS



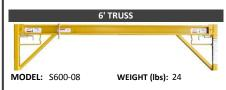




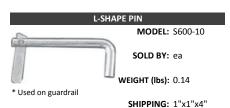
* Outriggers must be used when stacking 2 or 3 levels.







SOLD BY: ea SHIPPING: 2"x18"x6'



the end frame.

MODEL: S600-12 SOLD BY: ea WEIGHT (lbs): 0.13

SHIPPING: 1"x2"x3"